Indian Orchard, Massachusetts, Site



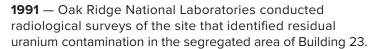


This Site Certification Summary provides information about the **Indian Orchard, Massachusetts, Site**. The U.S. Department of Energy Office of Legacy Management is responsible for long-term stewardship of the site under the **Formerly Utilized Sites Remedial Action Program**.

Site Description and History 🗓 💵

The Indian Orchard, Massachusetts, Site (formerly the Chapman Valve site) is located on Pinevale Street in Indian Orchard, a suburb of Springfield, Massachusetts. In January 1948, the Chapman Valve Manufacturing Company set aside an area in the western end of Building 23 to machine uranium rods for the U.S. Atomic Energy Commission Brookhaven National Laboratory. The work area was segregated from the rest of the facility by a floor-to-ceiling wooden partition, more than 50 feet high. The area was equipped with building shields, quenching tanks, suction systems, cranes, and special ducts. Uranium operations ended on November 8, 1948. The metal scraps, oxides, and refuse material were removed from the site several months after the contract was completed, and the building was decontaminated to standards in effect at that time.

Site Remediation Timeline



December 1992 — Site was designated for remedial action under the Formerly Utilized Sites Remedial Action Program (FUSRAP).

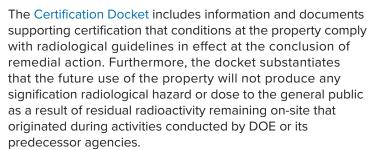
November and December 1994 — Additional radiological surveys were performed in Building 23.

July to September 1995 — DOE remediated Building 23.

January 14, 2004 — The U.S. Department of Energy (DOE) certified that the property complied with applicable DOE standards and criteria for use of the property without radiological restrictions.

January 21, 2004 — DOE published a notice of certification for the site in the Federal Register.

Certification Docket Contents



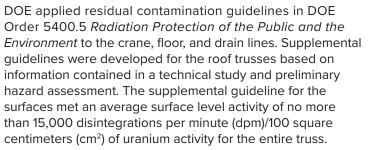
Remedial Action

DOE remediated the Indian Orchard site from July to September 1995 as part of FUSRAP. The remedial action followed an expedited protocol, which was an efficient, cost-effective, and environmentally acceptable approach for this small site. Areas requiring remediation included a 10-ton bridge crane, overhead trusses, horizontal wall surfaces, the floor, and drain lines. See the Fact Sheet for details.

FUSRAP objectives for the site were to:

- Remove or otherwise control radioactive contamination above current DOE guidelines.
- Achieve and maintain compliance with applicable criteria for the protection of human health and the environment.

Post-Remediation Sampling **L**



Bridge Crane

Post-remedial action activities on the crane included surveys of direct and removable contamination and sampling of paint and dust residues to determine whether the waste should be classified as Resource Conservation and Recovery Act (RCRA) mixed waste. A total of 169 locations were surveyed. Direct alpha and beta-gamma average surface contamination readings were 44 and 520 dpm/100 cm², respectively. Average removable alpha and beta-gamma readings were 3 and 42 dpm/100 cm², respectively. Toxicity characteristic leaching procedure (TCLP) lead and TCLP cadmium results from samples of paint and dust residues were 338 micrograms per liter (µg/L) and 3.0 µg/L, respectively. Both results were well below the RCRA limits of 5,000 μ g/L for lead and 1,000 μ g/L for cadmium.

Overhead Trusses

Surveys of fixed and removable contamination were conducted on the trusses to determine the effectiveness of the decontamination effort. The maximum fixed averages per truss for alpha and beta-gamma contamination were 2,114 and 12,261 dpm/100 cm², respectively. Both of these readings were below the supplemental limit of 15,000 dpm/100 cm² average per truss. All readings for removable contamination were below 1,000 dpm/100 cm². An additional survey, conducted on non-horizontal surfaces and between welded angle of the trusses, confirmed that the supplemental limits had not been exceeded and that these areas did not require decontamination.

Horizontal Wall Surfaces

The maximum and average removable alpha measurements for the west wall were 164 and 17 dpm/100 cm², respectively. Measurements for the north wall were 850 and 35 dpm/100 cm², and measurements for the south wall were 111 and 17 dpm/100 cm², respectively. The maximum and average removable betagamma measurements for the west wall were 191 and 70 dpm/100 cm², respectively. Measurements for the north wall were 3,197 and 58 dpm/100 cm², and measurements for the south wall were 319 and 45 dpm/100 cm², respectively. Except for a single reading on the north wall, all measurements were below the criterion of 1,000 dpm/100 cm² for removable contamination.

Nearly 1,600 survey readings were taken on the floor of Building 23, and all results were below criteria from DOE Order 5400.5. The average fixed beta-gamma measurement was 914 dpm/100 cm², the minimum was -872 dpm/100 cm², and the maximum was 4,934 dpm/100 cm². Negative numbers indicate that the measurement was less than the minimum detectable activity and that, after background was subtracted, the numerical value was negative. A soil sample was also collected the in the area where part of the west equipment door ramp was removed. The analytical result for uranium-238 (U-238) was 2.0 picocuries per gram (pCi/g), which is below the typical U-238 guideline of 35 to 50 pCi/g for a FUSRAP site. The radium-226 (Ra-226) and thorium-232 (Th-232) results were 0.47 and 0.41 pCi/g, respectively, which were

below the DOE Order 5400.5 criterion of 5 pCi/g for surface soils.

Drain Line

Following the removal of 145 feet of the drain line in room B-4, three composite samples were collected in the trench to determine whether the decontamination effort was successful. The maximum levels for U-238, Ra-226, and Th-232 were 0.62, 0.47, and 0.50 pCi/g, respectively, which all met DOE guidelines.

For more detailed results of the post-remediation sampling, see the Site Certification Data Summary Worksheet on pages 4-7. For a detailed map of the site and sampling locations, see the Site Overview Map on page 8.

Current Site Conditions



Analytical results from post-remedial action surveys indicate that the levels of radioactivity in the remediated areas at the Indian Orchard site meet applicable DOE cleanup guidelines. No areas of contamination above DOE guidelines or supplemental limits remain at the site. The site was released for unrestricted use. DOE has been responsible for long-term stewardship of the Indian Orchard site since 2004. The stewardship requirements and protocols are captured in the Long-Term Stewardship Plan for Completed FUSRAP Sites, which is available on the DOE Office of Legacy Management website (www.energy.gov/lm/indian-orchardmassachusetts-site).

At some point between 1995 and 2001, the property owner demolished Building 23 and removed all demolition debris from the property.







ADDITIONAL INFORMATION

Documents related to FUSRAP activities at the Indian Orchard, Massachusetts, Site are available on the LM website at Impublicsearch.Im.doe.gov/SitePages/default.aspx?sitename=Indian_Orchard.

For other information on site history or current long-term stewardship activities, please contact us at:

U.S. Department of Energy
Office of Legacy Management
2597 Legacy Way
Grand Junction, CO 81503

Email:

FUSRAPinfo@lm.doe.gov public.affairs@lm.doe.gov

DOE Office of Legacy Management (970) 248-6070



Six tables referenced in the Indian Orchard Certification Docket provide the evidence used to certify the site as clean.

The "Certification Docket" is the DOE report "Certification Docket for the Remedial Action Performed at the Chapman Valve Site, Indian Orchard, Massachusetts" (August 2003).

The "Post-Remedial Action Report" is the DOE report "Post-Remedial Action Report for the Chapman Valve Site, Indian Orchard, Massachusetts" (November 1996).

	Direct (Alpha 16 1 -6 9 1 -6 -6 -6 16 9 1 1 -5 -6 -6 16 9 1 1 37 9 -6 15 -5 48 15 21 1 21 55	dpm/100 cm²) Beta/Gamma 201 513 313 223 3355 112 201 402 380 491 313 134 357 201 290 0 112 290 1670 329 1771 607	Alpha 2 2 -1 2 -1 -1 -1 -1 -1 -2 5 -1 2 2 -1 -1 -1 -1 -1 -1 -1 -1 -1 -1 -1 -1 -1	Beta/Gamma	Location Number 86 87 88 89 90 91 92 93 94 95 96 97 98 99 100 101	Direct (c Alpha 62 -3 19 4 33 12 12 4 12 12 4 12 12 11 11 11	dpm/100 cm³) Beta/Gamma 3137 633 481 708 25 329 506 177 582 734 531 405 304	Removable Alpha 5 b b b b b b b b b b b b b	Beta/Gamm 107 b b b b b b b b b b b b
1 2 3 4 4 5 6 6 7 7 8 8 9 10 11 12 13 14 14 15 16 17 20 20 21 22 23 24 25 26 27 28	16 1 -6 9 1 1 -6 -6 -6 -6 -6 16 9 1 9 9 1 37 9 9 -6 15 -5 -5 48 15 15 16 16 16 16 17 17 18 18 18 18 18 18 18 18 18 18 18 18 18	201 513 313 223 3355 112 201 402 380 491 313 134 357 201 290 0 112 290 1670 -329 1771	2 2 -1 -1 -1 -1 -1 -2 -5 -1 -2 2 -1 -2 2 -1 -2 2 -1 -2 2 -1 -2 2 -1 -2 2 -1 -2 2 -1 -2 2 -1 -2 2 -1 -2 2 -1 -2 2 -1 -2 2 -1 -2 -2 -2 -1 -2 -2 -2 -2 -2 -2 -2 -2 -2 -2 -2 -2 -2	84 110 -19 20 20 -45 15 110 3 80 50 114 111 -15 33 20	86 87 88 89 90 91 92 93 94 95 96 97 98	62 -3 19 4 33 12 12 4 12 12 4 12 12 12 12	3137 633 481 708 25 329 506 177 582 734 531	5	107 b b b b b b b b b b
2 3 4 4 5 6 7 7 8 9 9 10 10 11 12 13 14 14 15 16 17 7 18 19 20 21 22 23 24 25 26 26 27 28	1 -6 9 1 -6 -6 -6 -6 16 9 9 1 37 9 9 -6 15 -5 48 15 1 1 1 21	513 313 223 335 112 201 402 380 491 313 134 201 290 0 112 290 1670 -329 177	2	110 -19 -20 -53 -45 -15 -41 -110 -3 -80 -50 -114 -11 -15 -33 -20	87 88 89 90 91 92 93 94 95 96 97 98	-3 19 4 33 12 12 4 12 4 12 12 12 12 12 12 12 12 12 12 12 12 12	633 481 708 25 329 506 177 582 734 531 405	b b b b b b b b b b b b b	b b b b b b b b
3 4 5 5 6 7 7 8 8 9 9 10 11 12 12 13 14 15 16 17 17 18 19 20 21 22 23 24 24 25 26 26 27 28	-6 9 1 -6 -6 -6 -6 -6 16 9 1 1 9 9 -6 15 -5 -5 48 15 15 15 15 15 15 15 15 15 15 15 15 15	313 223 335 112 201 402 380 491 313 134 357 201 0 0 112 290 1670 329 1771 177	-1 2 -1 -1 -1 -1 -1 -2 -5 -1 -2 -2 -2 -1 -2 -2 -2 -2 -2 -2 -2 -2 -2 -2 -2 -2 -2	-19 20 -53 -45 -15 -11 -10 -3 -80 -50 -11 -15 -33 -20	88 89 90 91 92 93 94 95 96 97 98 99	19 4 33 12 12 12 4 12 12 4 -3 12	481 708 25 329 506 177 582 734 531 405	b b b b b b b b b	b b b b b
4 5 6 7 8 9 10 11 12 13 14 15 16 17 18 19 20 21 22 23 24 25 26 27 28	-6 9 1 -6 -6 -6 -6 -6 16 9 1 1 9 9 -6 15 -5 -5 48 15 15 15 15 15 15 15 15 15 15 15 15 15	223 335 112 201 402 380 491 313 124 357 201 290 0 112 290 1670 -329 1771	2 -1 -1 -1 -1 -1 -2 -5 -1 -2 -2 -1 -2 -2 -1 -2 -5 -1 -2 -2 -2 -1 -2 -2 -2 -2 -2 -2 -2 -2 -2 -2 -2 -2 -2	20 -53 -45 -15 -41 -110 -3 -80 -50 -114 -15 -33 -20	89 90 91 92 93 94 95 96 97 98 99	19 4 33 12 12 12 4 12 12 4 -3 12	481 708 25 329 506 177 582 734 531 405	b b b b b b b b	b b b b b b b b b b b
4 5 6 7 8 9 10 11 12 13 14 15 16 17 18 19 20 21 22 23 24 25 26 27 28	9 1 -6 -6 -6 -6 16 9 1 9 9 9 -6 15 -5 48 15 -5 48 15 -15 -15 -15 -15 -15 -15 -15 -15 -15	223 335 112 201 402 380 491 313 124 357 201 290 0 112 290 1670 -329 1771	2 -1 -1 -1 -1 -1 -2 -5 -1 -2 -2 -1 -2 -2 -1 -2 -5 -1 -2 -2 -2 -1 -2 -2 -2 -2 -2 -2 -2 -2 -2 -2 -2 -2 -2	20 -53 -45 -15 -41 -110 -3 -80 -50 -114 -15 -33 -20	89 90 91 92 93 94 95 96 97 98 99	4 33 12 12 4 12 4 12 4 -3 12	708 25 329 506 177 582 734 531 405	b b b b b b	b b b b b
5 6 7 7 8 9 9 10 11 12 13 14 15 15 16 17 20 20 21 22 23 24 25 26 27 28	1 -6 -6 -6 -6 -6 16 19 9 1 1 37 9 -6 15 -5 -5 21 1 21	335 112 201 402 380 491 313 134 357 201 290 0 112 290 1670 329 1771 177	-1 -1 -1 -1 -1 -1 -1 -2 -2 -1 -2 -2 -1 -2 -2 -5 -1 -2 -2 -2 -1 -2 -2 -2 -2 -2 -2 -2 -2 -2 -2 -2 -2 -2	-53 -45 15 41 110 3 80 50 114 11 -15 33 20	90 91 92 93 94 95 96 97 98 99	33 12 12 4 12 4 12 4 -3 12	25 329 506 177 582 734 531 405	b b b b b b	b b b b b
6 7 8 8 9 10 11 12 13 13 14 15 16 17 17 18 19 20 21 22 23 24 25 26 27 28	-6 -6 -6 -6 16 9 1 9 9 1 37 9 -6 15 -5 48 15 21 1 21	112 201 402 380 491 313 134 357 201 290 0 112 290 1670 -329 1771	-1 -1 -1 -1 -1 -1 -2 -5 -1 -2 -2 -1 -2 -2 -5	-45 15 41 110 3 80 50 114 11 -15 33 20	91 92 93 94 95 96 97 98 99	12 12 4 12 12 12 4 -3 12	329 506 177 582 734 531 405	b b b b b b b	b b b b
7 8 9 9 10 11 12 13 14 15 16 17 18 19 20 21 22 23 24 25 26 27 28	-6 -6 -6 -6 -6 -6 -6 -6 -6 -6 -6 -6 -6 -	201 402 380 491 313 134 357 201 290 0 112 290 1670 -329 1771	-1 -1 -1 -1 -1 -1 -1 -1 -1 -1 -1 -1 -1 -	15 41 110 3 80 50 114 11 -15 33 20	92 93 94 95 96 97 98 99 100	12 4 12 12 4 -3 12	506 177 582 734 531 405	b b b b b	b b
8 9 10 10 11 12 13 14 15 16 17 18 19 20 21 22 23 24 25 26 27 28	-6 -6 16 9 1 9 9 1 377 9 -6 15 -5 48 15 21 1 21	402 380 491 313 134 357 201 290 0 112 290 1670 1670 1771	-1 -1 -1 -1 -1 -1 -1 -1 -1 -1 -1 -1 -1 -	41 110 3 80 50 114 11 -15 33	93 94 95 96 97 98 99	4 12 12 4 -3 12	177 582 734 531 405	b b b	b b
9 10 11 12 13 14 15 16 17 17 18 19 20 21 22 23 24 25 26 27 28	-6 16 9 1 9 9 1 37 9 -6 15 -5 48 15 21 1 21	380 491 313 134 357 201 290 0 112 290 1670 329 1771 177	-1 2 5 -1 2 2 -1 2 2 -1 -2 b	110 3 80 50 114 11 -15 33	94 95 96 97 98 99	12 12 4 -3 12	582 734 531 405	b b	b b
9 10 11 12 13 14 15 16 17 17 18 19 20 21 22 23 24 25 26 27 28	-6 16 9 1 9 9 1 37 9 -6 15 -5 48 15 21 1 21	380 491 313 134 357 201 290 0 112 290 1670 329 1771 177	-1 2 5 -1 2 2 -1 2 2 -1 -2 b	110 3 80 50 114 11 -15 33	95 96 97 98 99 100	12 4 -3 12	734 531 405	b b	b
10 11 12 13 14 15 16 17 17 18 19 20 21 22 23 24 25 26 27 28	16 9 1 9 9 1 37 9 -6 15 -5 48 15 21 1	491 313 134 357 201 290 0 112 290 1670 -329 1771	2 5 -1 2 2 -1 2 2 -1 2 2	3 80 50 114 11 -15 33 20	95 96 97 98 99 100	12 4 -3 12	734 531 405	b b	b
11 12 13 14 15 16 17 17 18 19 20 21 22 23 24 25 26 27 28	9 1 9 9 1 37 9 -6 15 -5 48 15 21 1 21	313 134 357 201 290 0 112 290 1670 -329 1771	5 -1 2 2 -1 2 2 -1 -2 b	80 50 114 11 -15 33 20	96 97 98 99 100	-3 12	531 405	b	ь
12 13 14 15 16 17 18 19 20 21 22 23 24 25 26 27 28	1 9 9 1 37 9 -6 15 -5 48 15 21 1	134 357 201 290 0 112 290 1670 -329 1771	-1 2 2 -1 2 2 -1 -2 b	50 114 11 -15 33 20	97 98 99 100	-3 12	405	ь	
13 14 15 16 17 18 19 20 21 22 23 24 24 25 26 27 28	9 9 1 37 9 -6 15 -5 48 15 21 1	357 201 290 0 112 290 1670 -329 1771	2 2 -1 2 2 -1 -2	114 11 -15 33 20	98 99 100	12			ь
14 15 16 17 18 19 20 21 22 23 24 25 26 27 28	9 1 37 9 -6 15 -5 48 15 21 1	201 290 0 112 290 1670 -329 1771	2 -1 2 2 -1 -2 b	11 -15 33 20	99 100		304	ь	
15 16 17 18 19 20 21 22 23 24 25 26 27 28	1 37 9 -6 15 -5 48 15 21 1	290 0 112 290 1670 -329 1771	-1 2 2 -1 -2 b	-15 33 20	100	112			ь
15 16 17 18 19 20 21 22 23 24 25 26 27 28	1 37 9 -6 15 -5 48 15 21 1	290 0 112 290 1670 -329 1771	-1 2 2 -1 -2 b	-15 33 20	100		2758	8	80
16 17 18 19 20 21 22 23 24 25 26 27 28	37 9 -6 15 -5 48 15 21 1	0 112 290 1670 -329 1771	2 2 -1 -2	33 20		4	455	ь	ь
17 18 19 20 21 22 23 24 25 26 27 28	9 -6 15 -5 48 15 21 1	112 290 1670 -329 1771 177	2 -1 -2	20	101				
18 19 20 21 22 23 24 25 26 27 28	-6 15 -5 48 15 21 1	290 1670 -329 1771 177	-1 -2 ь			19	354	b	ь
19 20 21 22 23 24 25 26 27 28	15 -5 48 15 21 1	1670 -329 1771 177	-2 b	24	102	40	810	b	ь
19 20 21 22 23 24 25 26 27 28	15 -5 48 15 21 1	1670 -329 1771 177	-2 b		103	26	810	ь	ь
20 21 22 23 24 25 26 27 28	-5 48 15 21 1	-329 1771 177	ь	7	104	19	683	ь	ь
21 22 23 24 25 26 27 28	48 15 21 1 21	1771 177		ь	105	55	860	b	b
22 23 24 25 26 27 28	15 21 1 21	177							
23 24 25 26 27 28	21 1 21		4	15	106	-43	-578	ь	ь
24 25 26 27 28	1 21	607	ь	b	107	-43	-509	ь	ь
25 26 27 28	1 21		ь	ь	108	-33	-254	ь	ь
25 26 27 28	21	633	b	b	109	-43	-462	ь	ь
26 27 28			ь	ь		-43	-185	ь	ь
27 28	55	253			110			ь	ь
28		3416	1	45	111	-43	-162		
	15	329	ь	ь	112	-24	-624	ь	ь
	8	2049	1	-53	113	-43	-509	b	b
	21	-278	ь	b	114	-43	-971	ь	ь
30	35	1619	10	63	115	-33	-948	ь	ь
31	28	1569	4	11	116	-24	-879	ь	ь
			4	11 b	1			ь	ь
32	48	531			117	-24	-462		
33	8	-177	ь	ь	118	-43	-486	ь	ь
34	15	25	b	b	119	-33	-832	b	b
35	15	-354	ь	ь	120	22	-254	ь	ь
36	15	-76	ь	ь	121	-43	-624	b	ь
			ь		i 		-	ь	ь
37	1	354		ь	122	-43	-555		
38	-5	-101	b	b	123	-24	-786	b	ь
39	8	-380	ь	ь	124	4	-809	ь	ь
40	21	708	b	ь	125	13	-439	b	b
41	26	101	ь	ь	126	-43	-254	ь	ь
_			ь	ь				ь	ь
42	12	557			127	-24	-786		
43	19	-127	ь	ь	128	-33	-647	ь	ь
44	-3	177	b	b	129	689	-324	b	b
45	4	633	ь	ь	130	198	-69	ь	ь
46	4	481	ь	b	131	143	23	ь	ь
47	134	1493	8	73	132	319	-92	ь	ь
48	220	2378	5	87	133	87	-370	ь	ь
49	163	2606	-2	77	134	235	3237	-1	-3
50	55	708	ь	ь	135	161	671	ь	ь
51	4	936	ь	ь	136	13	1156	-1	-10
52	12	354	b	ь	137	4	324	ь	ь
			ь	ь				ь	ь
53	19	734			138	-43	69		
54	19	911	ь	b	139	-33	-254	b	ь
55	19	405	b	b	140	-43	-925	ь	ь
56	-3	607	ь	ь	141	-43	-416	ь	ь
57	12	531	ь	ь	142	13	-879	ь	ь
								ь	ь
58	148	1695	8	77	143	172	651		
59	91	2075	12	39	144	24	311	b	b
60	26	253	b	b	145	43	481	b	b
61	19	0	b	b	146	6	1471	12	17
62	62	354	b	ь	147	89	396	b	b
63	12	177	ь	ь	1/10	30.2	202	ь	ь
64	14	600	ь	ь	140	302	283	ь	ь
64	-3	633			149	459	736		
65	4	860	b	ь	150	552	5348	9	-17
66	19	734	b	b	151	274	4641	1	58
67	26	961	ь	ь	152	98	368	b	ь
68	270	3238	5	83	153	43	-57	ь	ь
69	83	1189	5	90	154	15	85	ь	ь
			ь	-					
70	-3	886		ь	155	-4	-170	ь	b
71	-3	759	ь	b	156	24	538	ь	ь
72	148	3669	-2	60	157	24	-311	ь	ь
73	40	3087	5	46	158	24	-226	b	ь
74	12	202	ь	ь	159	70	1585	1	31
			ь	ь				ь	31 b
75	62	936			160	256	538		
76	19	101	b	ь	161	89	198	b	ь
77	4	582	b	b	162	61	-113	b	ь
78	12	127	b	ь	163	98	311	b	b
79	-3	329	ь	ь	164	172	1330	12	20
								12 b	ь
80	199	3719	8	87	165	80	-170		
81	98	1645	12	107	166	43	-85	ь	ь
82	40	1113	2	90	167	33	283	b	b
83	26	961	ь	ь	168	70	-198	ь	ь
84	12	810	ь	b	169	61	-198	ь	b
	91				1.00	Ü.	.50		
85	aı	1898	-2	63	-				
					Average	44	520	3	42
					DOE Guideline	5000	5000	1000	1000

			P	ost-Remedi	al Action	Survey Dat	a - Trusse	s and Ove	rheadsª						
				Tabl	e 5 in the	Post-Reme	edial Actio	n Report							
			Horizontal Surfaces (dpm/100 cm²)				Non-Horizontal Surfaces (dpm/100 cm²)			Light Fixtures (dpm/100 cm²)					
Truss	Number of		Di	Direct		Removable		Direct		Removable		Direct		Removable	
Number	Locations		Alpha	Beta/ Gamma	Alpha	Beta/ Gamma	Alpha	Beta/ Gam- ma	Alpha	Beta/ Gam- ma	Alpha	Beta/ Gam- ma	Alpha	Beta/ Gam- ma	
1	160	Average	452	5657	24	112	702	3173	27	128	859	3758	65	227	
		Maximum	2221	27841	101	302	1776	7330	78	244	1471	4810	117	339	
		Minimum	4	139	-2	0	4	-277	-2	41	161	2798	35	132	
2	101	Average	2114	12261	18	125	1869	6175	20	107	794	2336	2	62	
		Maximum	17577	111967	193	539	17397	18280	88	573	1300	3677	7	79	
		Minimum	-9	277	-2	-25	102	948	-2	-17	59	-185	-2	44	
3	69	Average	907	4266	29	70	889	5383	17	61	b	ь	ь	b	
		Maximum	9973	28806	368	634	5916	27419	55	129	b	ь	ь	b	
		Minimum	26	113	-2	-20	7	-85	-2	0	b	ь	ь	ь	
4	68	Average	361	1773	11	55	483	2221	21	48	b	ь	ь	b	
		Maximum	1024	17827	42	180	1450	10017	192	502	ь	ь	ь	b	
		Minimum	26	-792	-2	14	7	-481	0	-19	ь	ь	ь	b	
5	150	Average	422	1783	7	27	316	1245	3	19	432	1186	18	17	
		Maximum	4727	14591	58	98	741	4185	9	62	808	4324	35	49	
		Minimum	17	-347	-2	-36	-7	-162	-1	-19	4	-254	-1	-39	
6	67	Average	243	1395	9	27	114	815	1	10	b	ь	ь	b	
		Maximum	1400	17940	131	310	715	8319	8	76	ь	ь	ь	b	
		Minimum	-8	-453	-1	-16	-7	-283	-1	-29	ь	ь	ь	b	
7	71	Average	329	1923	3	36	201	865	2	18	ь	ь	ь	ь	
		Maximum	1773	12507	15	173	902	5263	9	156	b	ь	ь	b	
		Minimum	13	-509	-1	-31	-6	-509	-1	-14	ь	ь	ь	b	
8	43	Average	344	2567	14	32	287	1592	10	-10	b	ь	ь	b	
		Maximum	1389	20141	42	123	556	5388	28	42	ь	ь	ь	b	
		Minimum	0	-439	0	-33	93	-90	-1	-114	b	ь	ь	b	
1 to 8°	40	Average	161	627	2	8	c	c	c	c	c	c	c	c	
		Maximum	1895	11084	25	256	с	С	c	с	с	с	с	с	
		Minimum	-22	-315	0	-62	c	c	c	c	c	c	c	c	
Suppleme	ntal Limit ^d		15000	15000	1000	1000	15000	15000	1000	1000	15000	15000	1000	1000	

[&]quot;Negative numbers indicate that the measurement was less than the minimum detectable activity and that after background was subtracted, the numerical value was negative.

"These truss areas did not contain light fixtures.

"This survey was performed on the underside of horizontal surfaces and in the area between back-to-back welded angles on all eight trusses. Non-horizontal surfaces and light fixtures were not surveyed."

"The supplemental limit is an average for the truss; there is no maximum limit.

	Post-Remedial Action Survey Data - West Wall*											
	Table 6 in the Post-Remedial Action Report											
Location	Direct (dpm/100 cm²)		Removable (dpm/100 cm²) ^b		Location		ect 00 cm²)	Removable (dpm/100 cm²) ^b				
Number	Alpha	Beta/ Gamma	Alpha	Beta/ Gamma	Number	Alpha	Beta/ Gamma	Alpha	Beta/ Gamma			
1	100	4075	-1	18	22	989	8263	19	187			
2	82	3792	-1	24	23	878	80985	9	119			
3	193	8489	-1	4	24	322	5490	-1	-6			
4	137	14375	5	45	25	626	23147	19	52			
5	1304	37295	12	119	26	774	11149	2	65			
6	878	61743	42	401	27	4470	14544	108	170			
7	2508	15903	9	123	28	6	2999	2	-30			
8	693	22977	5	106	29	6	6112	12	18			
9	600	59479	75	221	30	70	4980	2	18			
10	2230	130787	164	919	31	43	1471	-1	18			
11	4824	60045	9	113	32	61	170	b	b			
12	3731	5433	138	594	33	6	1075	9	18			
13	44	5999	5	38	34	154	30730	2	-37			
14	248	4301	-1	28	35	302	12620	2	-16			
15	359	34692	2	89	36	395	26033	15	4			
16	433	10922	2	14	37	376	10413	9	31			
17	174	14997	9	31	38	24	4075	9	4			
18	63	16921	5	92	39	43	3679	5	-9			
19	137	22354	5	102	40	43	1585	2	-64			
20	433	6508	5	18	41	61	6452	-1	-57			
21	878	15167	2	85	42	24	2999	2	-30			
					Average	708	19410	17	70			
					DOE Guideline	c	c	c	c			

^{*}Negative numbers indicate that the measurement was less than the minimum detectable activity and that after background was subtracted, the numerical value was negative.

^bRemovable surface readings were not taken because direct readings were less than the removable criteria of 1,000 dpm/100 cm²

for that location.

The walls were decontaminated to comply with DOE's as low as reasonably achievable (ALARA) policy, and the data collected are intended to be used in the final hazard assessment calculation; therefore, there are no specific surface criteria that apply to the walls.

Post-Remedial Action Survey Data - North Wall ^a Table 7 in the Post-Remedial Action Report												
					emedial Actior	· ·		1				
Location	Direct (dpm/100 cm²)		Removable (dpm/100 cm²) ^b		Location		ect 00 cm²)	Removable (dpm/100 cm²) ^b				
Number	Alpha	Beta/ Gamma	Alpha	Beta/ Gamma	Number	Alpha	Beta/ Gamma	Alpha	Beta/ Gamma			
1	20	5018	5	-16	49	1104	3839	65	265			
2	48	2428	15	-3	50	965	6914	-1	-43			
3	104	2914	22	-3	51	11	1781	5	46			
4	187	2336	9	11	52	11	1017	-2	-28			
5	2	3839	-1	-13	53	30	185	b	b			
6	39	2243	2	-9	54	2	1295	1	39			
7	2	2752	2	-16	55	215	1457	11	19			
8	57	2613	12	-16	56	30	925	b	b			
9	2	2729	-1	-37	57	11	1226	1	-15			
10	113	3839	22	-23	58	11	647	b	b			
11	39	2312	9	-57	59	76	139	b	b			
12	30	2567	5	11	60	11	439	b	b			
13	104	2798	15	-43	61	48	69	b	b			
14	94	1896	2	45	62	150	1017	11	-8			
15	113	2613	12	-30	63	530	1503	28	-28			
16	57	2891	5	-9	64	307	717	b	b			
17	11	3908	2	4	65	30	301	b	b			
18	57	2359	15	-6	66	104	856	b	b			
19	11	2474	2	-9	67	363	740	b	b			
20	178	1734	-1	4	68	132	763	b	b			
21	94	2914	5	11	69	539	1434	-2	33			
22	85	2497	2	-23	70	11	2127	5	-5			
23	2	2289	-1	31	71	178	1064	8	22			
24	48	3006	12	-64	72	280	1202	18	39			
25	233	12071	32	-40	73	243	2428	21	9			
26	919	10082	15	4	74	94	555	b	b			
27	243	3422	25	48	75	30	1804	11	-59			
28	122	856	9	18	76	169	532	b	b			
29	39	5272	5	-9	77	85	2405	18	-28			
30	326	5365	35	72	78	94	-185	b	b			
31	345	1688	5	-43	79	910	2012	38	-45			
32	317	1526	2	-9	80	11	1526	-2	39			
33	919	1503	22	79	81	335	1896	11	46			
34	419	1711	19	-16	82	169	1064	18	-35			
35	270	2844	22	18	83	39	509	b	b			
36	622	2960	12	18	84	548	6544	31	185			
37	270	3908	29	68	85	132	1572	21	29			
38	761	2567	22	24	86	48	23	b	b			
39	270	3307	2	-37	87	1021	14268	31	155			
40	94	3422	2	-23	88	48	3645	15	39			
41	187	4902	12	62	89	576	3076	15	-62			
42	215	4394	32	18	90	20	-416	b	b			
43	57	1156	9	126	91	1437	27749	25	243			
44	743	3006	5	143	92	2595	4648	213	266			
45	919	8949	12	11	93	345	-46	b	b			
46	1762	36698	850	3197	94	372	2359	34	100			
47	39	301	b	b	95	446	7307	101	209			
48	947	25714	15	45	96	48	4116	5	-32			
					Average	1001	2823	35	58			
					DOE Guideline	c	с	с	с			

^aNegative numbers indicate that the measurement was less than the minimum detectable activity and that after background was subtracted, the numerical value was negative.

^bRemovable surface readings were not taken because direct readings were less than the removable criterion of 1,000 dpm/100 cm² for that location.

The walls were decontaminated to comply with DOE's ALARA policy, and the data collected are intended to be used in the final hazard assessment calculation; therefore, there are no specific surface criteria that apply to the walls.

Post-Remedial Action Survey Data - South Walls											
					emedial Action						
Location		rect 00 cm²)	Removable (dpm/100 cm²) ^b		Location		ect 00 cm²)	Removable (dpm/100 cm²) ^b			
Number	Alpha	Beta/ Gamma	Alpha	Beta/ Gamma	Number	Alpha	Beta/ Gamma	Alpha	Beta/ Gamma		
1	2564	41709	22	265	40	483	7538	28	-5		
2	7	283	b	ь	41	122	971	11	-25		
3	2230	7074	5	102	42	539	2451	8	-56		
4	44	12677	-1	11	43	215	694	b	b		
5	304	7866	5	52	44	85	971	b	ь		
6	82	3056	-1	1	45	122	2336	1	-25		
7	545	2264	-1	-23	46	641	2497	28	-1		
8	3710	17714	5	55	47	122	6428	8	-8		
9	191	849	39	150	48	132	1873	1	-35		
10	3358	9508	111	319	49	30	1734	5	-1		
11	691	26005	9	31	50	39	3214	8	26		
12	209	3735	5	24	51	67	-162	b	b		
13	1450	9508	22	153	52	446	4509	38	56		
14	135	2490	15	52	53	558	925	b	b		
15	432	2490	72	252	54	1947	5758	68	161		
16	80	1471	9	-3	55	-7	-324	ь	ь		
17	7804	20543	88	241	56	354	1665	5	-76		
18	784	14488	12	72	57	169	902	ь	ь		
19	580	44822	19	126	58	409	5943	44	175		
20	2228	67572	32	153	59	48	-370	b	b		
21	5414	11375	25	99	60	261	2127	5	49		
22	691	13639	22	24	61	372	2197	21	16		
23	11	2867	1	-59	62	187	2359	18	138		
24	196	4671	1	-62	63	30	763	b	ь		
25	67	324	b	ь	64	2	-624	ь	ь		
26	187	2428	11	-15	65	169	694	b	ь		
27	39	2960	-2	-45	66	104	578	ь	ь		
28	67	2035	5	-12	67	283	1188	32	106		
29	1067	1202	8	26	68	6	4358	2	-50		
30	104	2821	1	16	69	1469	3452	12	45		
31	178	5319	15	-52	70	580	1075	9	-30		
32	-7	7215	-2	2	71	265	1981	9	85		
33	567	4278	11	121	72	450	10696	12	75		
34	354	740	b	b	73	450	22864	2	11		
35	261	1272	21	33	74	43	3679	2	-23		
36	761	8140	34	134	75	98	2320	15	-6		
37	67	1665	11	-39	76	43	2037	5	-9		
38	428	4255	18	5	77	6	1358	-1	-37		
39	196	5850	15	94							
					Average	642	6387	17	45		
					DOE Guideline	c	c	c	c		

[®]Negative numbers indicate that the measurement was less than the minimum detectable activity and that after background was subtracted,

The walls were decontaminated to comply with DOE's ALARA policy, and the data collected are intended to be used in the final hazard assessment calculation; therefore, there are no specific surface criteria that apply to the walls.

Post-Remedial Action and Bench - Scale Sampling Results ^a												
Table 9 in the Post-Remedial Action Report												
Location	TCLP Pb (μg/L)	TCLP Cd (μg/L)	U-238 pCi/g	Ra-226 pCi/g	Th-232 pCi/g							
Dust from crane (mixed with concrete)	338	<3.0	b	b	b							
Bench Scale Test (Ratio 2)	315	<3.0	b	b	b							
Bench Scale Test (Ratio 4)	102	<3.0	b	b	b							
Bench Scale Test (Ratio 6)	302	<3.0	b	b	b							
Bench Scale Test (Ratio 3)	94.2	<3.0	b	b	b							
Bench Scale Test (Ratio 5)	<46.6	<3.0	b	b	b							
Bench Scale Test (Ratio 1)	177	<3.0	ь	ь	b							
West Equipment Door Ramp	b	b	<2.00	0.47	0.41							
Room B4	b	b	0.26	0.47	0.50							
Room B4	b	b	<0.62	0.38	0.39							
Room B4	b	b	<0.54	<0.3	0.42							
DOE Soil Guideline	c	c	d	e	e							
RCRA TCLP Limits	5000	1000	c	c	c							

^{*}Less than values (<) are results less than the minimum detectable activity, and the number reported is less than the minimum detectable activity.

the numerical value was negative.

Removable surface readings were not taken because direct readings were less than the removable criterion of 1,000 dpm/100 cm² for that location.

[&]quot;Sample was not analyzed for this analyte.

This set of guidelines does not apply to this analyte.

There was no site-specific uranium guideline developed for CHV. A typical U-238 guideline for FUSRAP sites ranges from

³⁵ to 50 pCi/g. $^{\circ}$ DOE soil cleanup guideline for radium and thorium is 5 pCi/g in the top 6 inches of soil and 15 pCi/g greater than 6 inches

Indian Orchard, Massachusetts, Site Map

